



DS03010-E07B

# DataSheet

# SHS1000 Series Handheld Digital Oscilloscope

## SH1102/SHS1062



## Features & Benefits

- SHS1000 Series have 2 channels; provide functions as Oscilloscope, Multimeter and Recorder (TrendPlot and waveform Recorder).
- SHS1000 Series with patent IsolatedChannel technology provide isolation from ground and isolation between channels
- CATII1000V and CATIII600V between two channels references, between channels reference and earth ground CATII600V and CATIII300V between channels reference and Multimeter input reference
- CATII300V and CATIII150V input direct
  CATII1000V and CATIII600V input with 10: 1 probe
- 5.7 inch TFT color LCD display
- 100MHz Bandwidth, 1GS/s real-time sampling per channel, up to 50GSa/s equivalent sampling rate, 2Mpts memory depth
- 6000 counts Multimeter, provides measurements of DCV, ACV, DCI, ACI, Resistance, Diode, Capacitance, Continuity
- Support Scope TrendPlot, Meter TrendPlot and Scope Recorder
- Automatic and manual trigger modes
  Trigger types: Edge, Pulse, Video, Slope and Alternative
- 32 automatic waveform measurements, 3 cursor measure modes
- Digital Filter functions:
  Low pass filter, High pass filter, Band pass filter, Band limit filter



- ◆ Math functions: +, ×, ÷,FFT operations
- Multiple Language User Interface
- Standard setup interface: USB Device, USB Host
  USB storage update, PC communication and PictBridge print are available
- Rechargeable battery and battery charger / line power adapter included

## **Applications**

- Power electronics test, such as Switch mode power supply, Inverter, Converter and Lighting electronics.
- Wind power, PV power and other new energy equipment test
- Automotive electronic, electric vehicles test
- Industrial Power systems strong power test
- Electrical industrial site commissioning and test
- Field test
- Applications from microelectronic circuits to power electronics, in fields floating measurements or locale site measurements needed
- Education

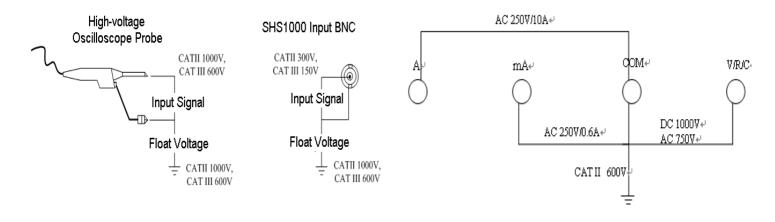
## Introduction

SHS1000 series are dual isolated channel handhold oscilloscopes with patent IsolatedChannel technology. SHS1000 series integrate functions as Oscilloscope, Multimeter and Recorder.

SHS1000 Series provides isolation from ground and isolation between channels allowing you to take floating measurements without worrying about damaging circuitry.

100 MHz Bandwidths, 1GS/s real-time sampling per channel, up to 50GSa/s equivalent sampling rate, 2Mpts memory depth. Support Scope TrendPlot, Meter TrendPlot and Scope Waveform Record, record length up to 7Mpts. 5.7 inch TFT color LCD display. Support USB storage and internal memory. Battery included, handhold available, convenient for outdoor measurement.

## Isolated input, make measurements in security

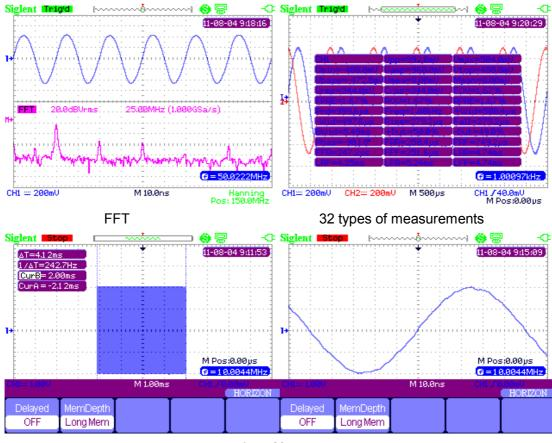




- Patent IsolatedChannel technology used in SHS1000 series oscilloscopes, dual channel, and 100MHz bandwidth.
- CATII300V and CATIII150V maximum BNC input voltage direct, CATII1000V and CATIII600V with standard 10:1 probe.
- CATII1000V and CATIII600V maximum voltage between two channels references.
- CATII600V and CATIII300V maximum voltage between Multimeter input reference and the ground.

### High-performance oscilloscope

- The SHS1000 series channels are isolated from each other; real-time sampling rate is up to 1GSa/s per channel, equivalent sampling rate up to 50GSa/s
- 2Mpts memory depth
- Dynamic and broad input voltage range, 5mV/div~100V/div direct input
- Math functions: +, ×, ÷, and FFT
- Digital Filter functions:
  Low pass filter, High pass filter, Band pass filter, Band limit filter
- ◆ 32 types of automatic waveform measurements, 3 cursor measure modes
- Automatic and manual trigger modes
  Trigger types: Edge, Pulse, Video, Slope and Alternative
- Support EasyScope software
- Standard SPCI command collections, support telecommuting
- Multiple Language User Interface, support Multilingual help system online

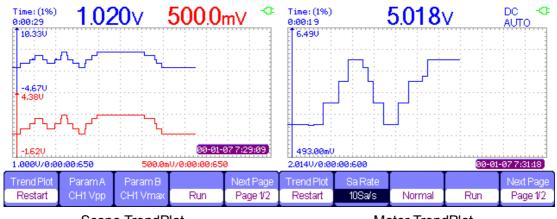


Long Memory



## TrendPlot

- Scope TrendPlot records scope measurement data in scan mode, 800K points capacity, more than 24 hours recording time
- Meter TrendPlot records multimeter measurement data, 1.2M points recording depth, at 0.5GSa/s, recording time 8120 hours
- Recording results export available, convenient for father analysis
- Two kinds of display mode, 'ALL' and 'NORMAL'; support zoom and cursor
- Support recording real time



Scope TrendPlot

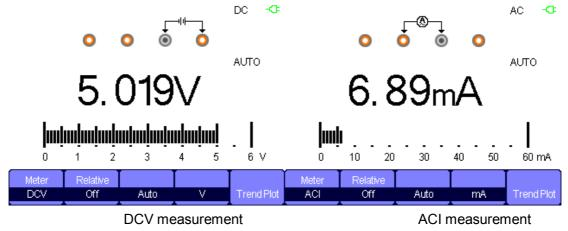
Meter TrendPlot

## **Scope Recorder**

- Recording scope waveform continually in scan mode
- Support recording, replay and zoom function
- 7M points memory depth,18 hours recording time
- ♦ 4GB in USB storage mode, 3000hours recording time

## **Multimeter**

- 6000 counts high performance Multimeter
- Providing measurements of DCV, ACV, DCI, ACI, Resistance, Diode, Capacitance, Continuity





# Specification

Scope					
Туре	SHS1062		SHS1102		
Bandwidth	60MHz		100MHz		
Rise Time	≤5.8ns		≤3.5ns	≤3.5ns	
Deal Time Conceling Date	Single Channel: 1GSa/s	,	Single Chan	Single Channel: 1GSa/s,	
Real Time Sampling Rate	Double Channels: 500M	Sa/s	Double Char	Double Channels: 500MSa/s	
Equivalent Sampling Rate	50GSa/s		50GSa/s		
Memory Depth	2Mpts		2Mpts	2Mpts	
Time Base Range	5 ns/ div – 50s/ div		2.5ns/ div - 5	50s/ div	
Scan Range	100ms/ div $\sim$ 50s/ div		100ms/ div	$\sim$ 50s/ div	
Vertical Sensitivity	5mV/div – 100V/div(1-2-	5 order)	5mV/div – 10	00V/div(1-2-5 order)	
Vertical Resolution	8 bits		8 bits		
Trigger Types	Edge, Pulse, Video, Slop	oe, Alternative	Edge, Pulse,	, Video, Slope, Alternative	
Frequency Counter	6 bits		6 bits		
Connection	USB Device, USB Host		USB Device,	, USB Host	
Math	+, -, * , /, FFT		+, -, * , /, FF	Т	
Oscilloscope Trend Plot	800K points				
Meter			·		
Maximum Resolution	6000				
Function	Range	Resolution		accuracy	
	60.00 mV	10uV		(±1%±15digit)	
	600.0mV	100uV		(±1%±5digit)	
DC Voltage	6.000V	1mV			
DC Vollage	60.00V	10mV			
	600.0V	100mV			
	1000 V	1V			
	60.00 mV	10uV		(±1%±15digit)	
	600.0mV	100uV			
AC Voltage	6.000V	1mV		(±1%±5digit)	
(20Hz~400Hz)	60.00V	10mV			
	600.0V	100mV			
	750 V	1V		(±1.5%±5digit)	
	60.00 mA	10uA		(±1.5%±5digit)	
DC Current <sup>[1]</sup>	600.0mA	100uA			
	6.000 A	1mA		(±2%±5digit)	
	10.00 A	10mA			
	60.00 mA	10uA		(±1.5%±5digit)	
AC Current <sup>[2]</sup>	600.0mA	100uA		(±2%±5digit)	
(20Hz~400Hz)	6.000 A	1mA	nA (±3%±5digit)		
	10.00 A	10mA			

Note: [1],[2] For rank A range, the measurement time should be less than 10s, the interval time should be more than 15 minutes.



#### SIGLENT TECHNOLOGIES CO.,LTD

	600.0 <u>ନ</u>	<b>0</b> .1Ω	
	6.000KΩ	1Ω	
Resistance	60.00KΩ	<b>10</b> Ω	(±1%±5digit)
Resistance	600.0KΩ	<b>100</b> Ω	
	6.000MΩ	1kΩ	
	<b>60.00M</b> Ω	<b>10k</b> Ω	(±3%±5digit)
	40.00nF	0.01nF	(±3%±10digit)
	400.0nF	0.1nF	(±4%±5digit)
Capacitance	4.000uF	1nF	
	40.00uF	10nF	
	400.0uF	100nF	
Diode	0∼2V		
Continuity	<50Ω Buzzer sounds		

## **Technical Specifications**

#### Oscilloscope

Acquisition System	
Sampling Types	Real time, Equivalent
Sampling Mode	Sampling, Peak detection, Average
Average Times	4, 16, 32, 64, 128, 256

Input System		
Input Coupling	AC, DC, GND	
Input Impedance	1MΩ±2%, 18pf±3pf	
Probe Attenuation Factor	10X	
Probe Attenuation Factors Set(V)	1X, 5X , 10X, 50X , 100X, 500X , 1000X	
channels from earth ground,	Overvoltage Category	Maximum Voltage
between two channels	CAT I&CAT II	1000Vrms
references	CAT III	600Vrms
between Multimeter input	Overvoltage Category	Maximum Voltage
· · · · · · · · · · · · · · · · · · ·	CAT I&CAT II	600Vrms
reference and the ground	CAT III	300Vrms
	Overvoltage Category	Maximum Voltage
	1x CAT I&CAT II	300Vrms
Max. input Voltage for BNC	1x CAT III	150Vrms
	10x CAT I&CAT II	1000Vrms
	10x CAT III	600Vrms
Max. input Voltage for	Voltage port	DC 1000V, AC 750V
Multimeter input port	Current port(mA)	AC 250V/10A



#### SIGLENT TECHNOLOGIES CO.,LTD

	Current port(A)	AC 250V/600mA
Single Channel Common	>100:1 50MHz	
Mode Rejection, typical		
Channel-to-Channel	>35dB	
Isolation	~300B	

Horizontal System						
Deal time Comela Data	Single Channel :50Sa/s~1GSa/s					
Real time Sample Rate	Double Channels: 50	Double Channels: 500MSa/s				
Equivalent Sample Rate	50GSa/s	50GSa/s				
Interaction Mode	Line, (Sinx)/x					
	Channel Mode	Sample Rate	Normal	Deep		
Memory Depth	Single Channel	1Gsa/s	40kpts	nonsupport		
	Single Channel	≤ 500MSa/s	20kpts	2Mpts		
	Double Channels	≤ 500MSa/s	20kpts	1Mpts		
Display Mode	MAIN, WINDOW, ZOOM, SCAN, X-Y					
Time Base Accuracy	±50ppm (measured over 1ms interval)					
Horizontal Scan Range	2.5ns/div – 50s/div(SHS1000)					
	Scan mode: 100ms/c	Scan mode: 100ms/div $\sim$ 50s/div (1-2.5-5 order )				

Vertical System	
Vertical Sensitivity	5mV/div – 100V/div(1-2-5 order )
Channel Voltage Offset	5mV-200mV: ±1.6V
Range	206mV-10V: ±40V
Range	10.2V-100V: ±400V
Vertical Resolution	8 bit
Channels	2
Analog Bandwidth	100MHz (SHS1102) 60MHz(SHS1062)
Single Bandwidth	100MHz (SHS1102) 60MHz(SHS1062)
Lower Frequency(AC-3dB)	≤10Hz (at input BNC)
DC Gain Accuracy	5mv/div-100v/div:≤±3%
DC Measurement	±[3.0%X(  reading  +  offset  )+1% X  offset +0.2div+2mV]
Accuracy≤100mv/div	
DC Measurement Accuracy	±[3.0%X(  reading  +  offset  )+1% X  offset +0.2div+100mV]
> 100mv/div	
Rise Time	<3.5ns (SHS1102)
	<5.8ns (SHS1062)
Vertical Input Coupling	AC, DC, GND
Math Operation	+, -, * , /, FFT
FFT	Window Mode: Hanning, Hamming, Blackman, Rectangular
	Sampling: 1024 points
Bandwidth Limiter	20MHz (-3dB)



Trigger System		
Trigger Types	Edge, Pulse Width, Video, Slope, Alternative	
Trigger Source	CH1, CH2	
Trigger Modes	Auto, Normal, Single	
Trigger Coupling	AC, DC, LF rej, HF rej	
Trigger Level Range	CH1, CH2: ±6 divisions from center of screen	
Trigger Displacement	Pre-trigger: (Memory depth/(2*sampling)),	
	Delay Trigger: 268.04div	
Holdoff Range	100ns – 1.5s	
Edge Trigger	Edge Type: Rising, Falling, Rising and Falling	
Pulse Width Trigger	Trigger Modes: (>, $<$ , =) Positive Pulse Width, (>, $<$ , =)Negative Pulse Width	
	Pulse Width Range: 20ns – 10s	
Video Trigger	Support Signal Formats: PAL/SECAM, NTSC	
	Trigger Condition : Odd Field, Even Field, All Lines, Line Num	
Slope Trigger	(>, <, =) Positive slope, $(>, <, =)$ Negative slope	
	Time: 20ns-10s	
Alternative Trigger	CH1 Trigger Type: Edge, Pulse, Video, Slope	
	CH2 Trigger Type: Edge, Pulse, Video, Slope	

X-Y Mode	
X-Pole Input /Y-Pole Input	Channel 1 (CH1) / Channel 2 (CH2)
Sample Frequency	XY mode has a breakthrough that trad oscilloscopes restrict sampling rate at 1MSa/s and supports
	5KSa/s~500MSa/s:

Measure System	
Auto Measure	Vpp, Vmax, Vmin, Vamp, Vtop, Vbase, Vavg, Mean, Crms, Vrms, ROVShoot, FOVShoot, RPREShoot,
	FPREShoot, Rise time, Fall time, Freq, Period, + Wid, -Wid, +Dut, -Dut, BWid, Phase, FRR, FRF,
(32 Types)	FFR, FFF, LRR, LRF, LFF
Cursor Measure	Manual mode, Track mode and Auto mode

Control Panel Function	
Auto Set	Auto adjusting the Vertical, Horizontal system and Trigger Position
Save/Recall	Support 2 group referenced waveforms, 20 group setups, 10 group captured waveforms internal
	storage/recall function and USB flash driver storage function.

Hard Ware Frequency Counter	
Reading Resolution	1Hz
Range	DC Couple, 10Hz to MAX Bandwidth
Signal Types	Satisfying all Trigger signals(Except Pulse width trigger and Video Trigger)



#### Multimeter

Maximum Resolution	6000 counts	
Measure Function	CV, ACV, DCI, ACI, Resistance, Diode, Capacitance, Continuity	
Max Input Voltage	AC(Vrms): 750V (AC frequency :20Hz~400Hz)DC :1000V	
Max Input Current	AC (Vrms) : 10A (AC frequency :20Hz~400Hz)DC : 10A	
Impedance	10ΜΩ	

#### Recorder

Scope TrendPlot		
Display	All, Normal	
Record Size	00K points, more than 24 hours	
Record Channel	2 channels	
Cursor, Zoom	Yes	
Manual Mode	Yes	

Meter TrendPlot		
Display	All, Normal	
Record Size	1.2M points	
Record Channel	1 channel	
Cursor, Zoom	Yes	
Manual Mode	Yes	

Scope Record			
Function	Record scope waveforms, Replay recorded waveforms		
Acquisition Mode	Scan Mode		
Time	Record mode: recording time		
	Replay mode: replay time		
	Viewer: full screen, split screen		
Sets	Record mode: continuous, single		
Sets	Replay mode: point, frame		
	Save mode: Internal memory		
	Viewer: split screen		
Default	Record mode: continuous		
Delault	Replay mode: point		
	Save mode: Internal memory		
	Total: 7M points		
Record Size	Single channel: 7M points single channel		
	Double channels: 3.5M points per channel		
	At different time base, get max record time , e.g. time base 100ms, each point counts 0.04ms, Total		
	Time = 7000000*0.04ms = 4.6min		
Record Manual	Start, Pause, Stop, Continue		
Replay Manual	Start, Pause, Stop, Continue, Previous, Next,		



## **Generic Specification**

Display System			
Display Mode	5.7 inch TFT color LCD		
Resolution	320 horizontal by 234 vertical pixels		
Display Color	24 bit		
Display Contrast	150:1		
Backlight Intensity	300nit		
Waveform Display Range	8 x 12 div		
Waveform Display Mode	Point, Vector		
Persist	Off, 1 sec, 2 sec, 5 sec, Infinite		
Menu Display	2 sec, 5 sec, 10 sec, 20 sec, Infinite		
Screen-Saver	Off, 1min, 2min, 5min, 10min, 15min, 30min, 1hour, 2hour, 5hour		
Skin	Classical, Modern, Tradition, Succinct		
Waveform Interpolation	Sinx, X		
Color model	Normal , Invert		
Language	Simplified Chinese, Traditional Chinese, English, Arabic, French, German, Russian, Spanish,		
	Portuguese, Japanese, Korean, Italian		

Power		
Line Power Adapter	Input voltage	100V-240V 50/60Hz
	Output voltage	9V 4A
Battery	7.4VDC, 5000mAh, persisting about 4 hours	
Charge time	About 4 hours	

Environments			
Temperature	Operating	0∼45℃	
	Storage	− <b>20</b> °C~ <b>70</b> °C	
Cooling	Internal fan used		
Humidity	85%RH, 40℃		
Height	3000m		
Electromagnetic Compatibility	2004/108/EC Directive		
	Applicable standards EN 61326-1:2006		
	EN 61000-3-2:2006 + A2:2009/ EN 61000-3-3:2008		
Safety	2006/95/EC Low Voltage Directive		
	EN 61010-1:2010/EN 61010-031:2002+A1:2008		

Mechanical		
Size	length	259.5mm
	width	163.2mm
	height	53.3mm
Weight	1.5Kg	





#### **Type Selections:**

NAME: SHS1000 series Handheld Digital Oscilloscope TYPE: SHS1102 100MHz SHS1062 60MHz

#### Standard accessories:

A 9V, 3A, power adapter Two special 10: 1, CATII 1000V, CATIII 600V, 100MHz oscilloscope probes Two test leads for multimeter A USB data transmitting cable Quick Start A service warranting card A CD of Easyscope used for PC control

## **Contact us**

If you need any technical support or other help, you can contact SIGLENT service department directly.

SIGLENT TECHNOLOGIES CO., LTD

Add: 3/F, Building 4, Antongda industry area, 3<sup>rd</sup> LiuXan Rd, Baona District, ShenZhen, China.

Tel: 0086 755 3661 5186

E-mail:sales@siglent.com

To get latest product and service information please log in http://www.siglent.com